Reksa Dana Principal Indo Domestic Equity Fund

Equity Fund Fund Fact Sheet 28-May-2025

Product Information

No. of Effective StatementS-49/D.04/2013Inception Date11-Apr-2013CurrencyIDRCustodian BankPT Bank Central Asia TbkNAV Per UnitIDR 701.75AUMIDR 16.53 BNMinimum Initial InvestmentIDR 10,000.00Number of Offered UnitsMax. 1,000,000,000.00 Offered UnitsValuation PeriodDailySubscription FeeMax. 1.00 %Redemption FeeMax. 1.00 %Switching FeeMax. 2.00 % per annumCustodian FeeIDN000152907Fund's Account Number *BCA A/C. 2063989886		
Inception Date 11-Apr-2013 Currency IDR Custodian Bank PT Bank Central Asia Tbk NAV Per Unit IDR 701.75 AUM IDR 10,000.00 Number of Offered Units Max. 1,000,000,000.00 Offered Units Valuation Period Daily Subscription Fee Max. 1,00% Redemption Fee Max. 1.00% Switching Fee Max. 2.00 % per annum Custodian Fee IDN000152907 Fund's Account Number * BCA A/C. 2063989886	Effective Date	13-Mar-2013
CurrencyIDRCustodian BankPT Bank Central Asia TbkNAV Per UnitIDR 701.75AUMIDR 16.53 BNMinimum Initial InvestmentIDR 10,000.00Number of Offered UnitsMax. 1,000,000,000.00 Offered UnitsValuation PeriodDailySubscription FeeMax. 1.00%Redemption FeeMax. 1.00%Switching FeeMax. 2.00% per annumCustodian FeeMax. 0.25% per annumISIN CodeIDN000152907Fund's Account Number *BCA A/C. 2063989886	No. of Effective Statement	S-49/D.04/2013
Custodian Bank PT Bank Central Asia Tbk NAV Per Unit IDR 701.75 AUM IDR 16.53 BN Minimum Initial Investment IDR 10,000.00 Number of Offered Units Max. 1,000,000,000.00 Offered Units Valuation Period Daily Subscription Fee Max. 1.00 % Redemption Fee Max. 1.00 % Switching Fee Max. 2.00 % per annum Custodian Fee Max. 2.00 % per annum ISIN Code IDN000152907 Fund's Account Number * BCA A/C. 2063989886	Inception Date	11-Apr-2013
NAV Per UnitIDR 701.75AUMIDR 16.53 BNMinimum Initial InvestmentIDR 10,000.00Number of Offered UnitsMax. 1,000,000,000.00 Offered UnitsValuation PeriodDailySubscription FeeMax. 1.00 %Redemption FeeMax. 1.00 %Switching FeeMax. 2.00 % per annumCustodian FeeMax. 0.25 % per annumISIN CodeIDN000152907Fund's Account Number *BCA A/C. 2063989886	Currency	IDR
AUMIDR 16.53 BNMinimum Initial InvestmentIDR 10,000.00Number of Offered UnitsMax. 1,000,000,000.00 Offered UnitsValuation PeriodDailySubscription FeeMax. 1.00 %Redemption FeeMax. 1.00 %Switching FeeMax. 1.00 %Management FeeMax. 2.00 % per annumCustodian FeeMax. 0.25 % per annumISIN CodeIDN000152907Fund's Account Number *BCA A/C. 2063989886	Custodian Bank	PT Bank Central Asia Tbk
Minimum Initial InvestmentIDR 10,000.00Number of Offered UnitsMax. 1,000,000,000.00 Offered UnitsValuation PeriodDailySubscription FeeMax. 1.00 %Redemption FeeMax. 1.00 %Switching FeeMax. 1.00 %Management FeeMax. 2.00 % per annumCustodian FeeMax. 0.25 % per annumISIN CodeIDN000152907Fund's Account Number *BCA A/C. 2063989886	NAV Per Unit	IDR 701.75
Number of Offered UnitsMax. 1,000,000,000.00 Offered UnitsValuation PeriodDailySubscription FeeMax. 1.00 %Redemption FeeMax. 1.00 %Switching FeeMax. 1.00 %Management FeeMax. 2.00 % per annumCustodian FeeMax. 0.25 % per annumISIN CodeIDN000152907Fund's Account Number *BCA A/C. 2063989886	AUM	IDR 16.53 BN
Valuation PeriodDailySubscription FeeMax. 1.00 %Redemption FeeMax. 1.00 %Switching FeeMax. 1.00 %Management FeeMax. 2.00 % per annumCustodian FeeMax. 0.25 % per annumISIN CodeIDN000152907Fund's Account Number *BCA A/C. 2063989886	Minimum Initial Investment	IDR 10,000.00
Subscription FeeMax. 1.00 %Redemption FeeMax. 1.00 %Switching FeeMax. 1.00 %Management FeeMax. 2.00 % per annumCustodian FeeMax. 0.25 % per annumISIN CodeIDN000152907Fund's Account Number *BCA A/C. 2063989886	Number of Offered Units	Max. 1,000,000,000.00 Offered Units
Redemption FeeMax. 1.00 %Switching FeeMax. 1.00 %Management FeeMax. 2.00 % per annumCustodian FeeMax. 0.25 % per annumISIN CodeIDN000152907Fund's Account Number *BCA A/C. 2063989886	Valuation Period	Daily
Switching FeeMax. 1.00 %Management FeeMax. 2.00 % per annumCustodian FeeMax. 0.25 % per annumISIN CodeIDN000152907Fund's Account Number *BCA A/C. 2063989886	Subscription Fee	Max. 1.00 %
Management Fee Max. 2.00 % per annum Custodian Fee Max. 0.25 % per annum ISIN Code IDN000152907 Fund's Account Number * BCA A/C. 2063989886	Redemption Fee	Max. 1.00 %
Custodian FeeMax. 0.25 % per annumISIN CodeIDN000152907Fund's Account Number *BCA A/C. 2063989886	Switching Fee	Max. 1.00 %
ISIN Code IDN000152907 Fund's Account Number * BCA A/C. 2063989886	Management Fee	Max. 2.00 % per annum
Fund's Account Number * BCA A/C. 2063989886	Custodian Fee	Max. 0.25 % per annum
,	ISIN Code	IDN000152907
* For more information, please refers to Fund's prespectus	Fund's Account Number *	BCA A/C. 2063989886
rormore mormation, please refers to rund's prospectus	* For more information, please refers to Fund's prospe	ectus

Fund's Benefit

• Professional management

• Benefits of Economies of Scale

• Ease of Investment Disbursement

• Investment Value of Growth

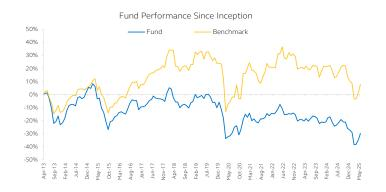
Main Risk Factor

- Risk of Changes in Economic and
- Risk of Default
- Risk of Liquidity
- Risk of Diminishing of Net Asset Value
- Risk of Regulatory Changes
- Risk of dissolution and liquidation

Top 10 Securities in Portfolio (%)

ADI SARANA ARMADA TBK	EQ	4.01%
ASTRA INTERNATIONAL TBK	EQ	3.67%
BANK ALADIN SYARIAH	MM	6.05%
BANK CENTRAL ASIA TBK	EQ	9.23%
BANK MANDIRI (PERSERO) TBK	EQ	7.10%
BANK NATIONAL NOBU	MM	3.93%
BANK RAKYAT INDONESIA (PERSERO) TBK	EQ	8.08%
MAYORA INDAH TBK	EQ	3.39%
SUMBER ALFARIA TRIJAYA TBK	EQ	6.64%
TELEKOMUNIKASI INDONESIA TBK	EQ	4.16%
*EQ: Equity, FI: Fixed Income, MM: Money Market		





Investment Objective

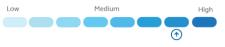
Obtaining optimal investment growth over the long term through investment in marketable securities available in the Capital Market and Money Market, consisting of equity securities issued by corporations engaged in the infrastructure sector and the consumer sector and other sectors that support the infrastructure sector and the consumer sector as well as money market instruments.

Principal®

Fund Manager's Comment

During the month of May 2025, IDXA80 rose by 6.7 points (+6.04%) to 117.68. The leaders were BBRI, BRPT, BMRI, BBCA and TLKM. On the other hand, GOTO, AMMN, PANI, JPFA, and ICBP were the laggards. On the sectoral basis, basic material, energy, and transportation sectors were the best performers, while technology, property, and miscellaneous industry were the worst performers. In May 2025, foreign recorded net buy of IDR 6.4tn from Indonesia's stock market. In the commodities market, oil price rose to USD 64.9/barrel, meanwhile, gold price declined by 0.72% to USD 3,295/oz. The Rupiah strengthened by 1.87% from 16,601 per USD to 16,290 per USD. Annual inflation declined to 1.60% YoY from 1.95% in the previous month. Trade balance in April recorded a surplus of USD 0.2 bn (surplus in the previous month was at USD 4.3 bn). BI rate by end of May 2025 was lower at 5.50% from 5.75% in the previous month

Risk Classification



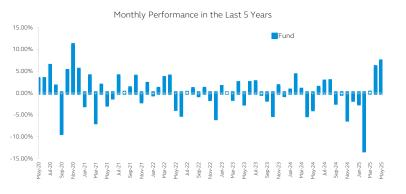
Risk Classification Description

High volatility with high investment growth potential

Investment Policy

Equity	80%-100%	Equity	88.02%
Money Market	0-20%	Money Market*	11.98%
		*Include Cash and equivalent	

Fund Allocation



Performance Since Inception

Highest Monthly	Nov-2020	Performance	ce YTD	1 Month	3 Months	6 Months	1 Year	3 Years	5 Years	Since Inception
Performance	11.04%									
Lowest Monthly	Mar-2020	Fund	-3.56%	7.30%	13.88%	-5.11%	-7.25%	-21.15%	2.79%	-29.83%
Performance	-19.09%	Benchmark **	-2.28%	6.04%	11.63%	-5.36%	-4.45%	-21.04%	14.46%	7.81%

**The benchmark until February 2019 was the JCI, whereas from March 2019 onwards is the IDX80 Index

The change of mutual fund benchmark effectively started on September 30, 2024

In alliance with 🔁 CIMB



About Principal Asset Management

PT Principal Asset Management (formerly known as PT CIMB-Principal Asset Management), is a joint venture between Principal Financial Group®, a member of the FORTUNE 500® and a Nasdaq-listed global financial services and CIMB Group Holdings Berhad, one of Southeast Asia's leading universal banking groups. Principal offers a wide variety of solutions to help people and companies in building, protecting and advancing their financial well-being with the company's discretionary mandates and asset management expertise. With innovative ideas and real-life solutions, the company help achieving financial progress towards a more secure financial future possible for clients of all income and portofolio sizes. PT Principal Asset Management has obtained a business license from Financial Services Authority (OJK) as an Investment Manager based on the Decree of the Chairman of BAPEPAM Number: KEP-05 / PM / MI / 1997 dated May 7, 1997.

About The Custodian Bank

PT Bank Central Asia Tbk obtained approval as a Custodian Bank in the capital market based on the Decree of the Chairman of Bapepam Decision Number: KEP-148/PM/1991 dated November 13, 1991 concerning Approval as a Place to Deposit Assets in the Capital Market to PT Bank Central Asia. BCA Custodian has provided various services to depositors, both local and overseas. Assets deposited in the form of stocks, bonds, warrants, pre-emptive rights, Bank Indonesia Certificates, Government Bonds, deposit certificates, debt recognition letters and land securities. Seeing positive capital market developments, BCA Custodian has also entered the mutual fund market as a custodian bank since August 2001.

Disclaimer

INVESTING THROUGH MUTUAL FUNDS CARRIES RISKS. BEFORE DECIDING TO INVEST, POTENTIAL INVESTORS ARE REQUIRED TO READ AND UNDERSTAND THE PROSPECTUS. PAST PERFORMANCE DOES NOT GUARANTEE/ REFLECT ANY INDICATION OF FUTURE PERFORMANCE. THE FINANCIAL SERVICES AUTHORITY DOES NOT PROVIDE A STATEMENT APPROVING OR DISAPPROVING OF THIS EFFECT, NOR DOES IT STATE THE CORRECTNESS OR ADEQUACY OF THE CONTENTS OF THE PROSPECTUS OF THIS MUTUAL FUND. ANY STATEMENT TO THE CONTRARY THEREOF IS AN UNLAWFUL ACT.

Mutual funds are Capital Market products and not products issued by Selling Agents/Banks. Mutual Fund Selling Agents are not responsible for the demands and risks of mutual fund portfolio management carried out by the Investment Manager. This product information summary does not replace the Mutual Fund Prospectus and is prepared by PT Principal Asset Management only for informational needs and does not constitute a form of offer to buy or a request to sell. All information contained in this document is presented correctly. If necessary, investors are advised to seek a professional opinion before making an investment decision. Past performance is not indication of its future performance, nor is it an estimate made to give an indication of its future performance or tendencies. PT Principal Asset Management as an Investment Manager registered and supervised by OJK.

Mutual Fund Ownership

Based on the prevailing OJK regulations, confirmation letters for the implementation of transaction, purchases, transfer and redemption of mutual fund participation units are legal proprietary letters issued and set by custodian bank. Unit holders can see mutual fund ownership through the address https://Akses.ksei.co.id.

Futher information related to the Fund Prospectus can be accessed through our site: www.principal.co.id



Classification: Internal Use

In alliance with 🔁 CIMB