# Reksa Dana Principal Dollar Bond

**Fixed Income Fund** Fund Fact Sheet 31-Oct-2023

## **Product Information**

Effective Date	16-Feb-2005
No. of Effective Statement	S-320/PM/2005
Inception Date	21-Feb-2005
Currency	USD
Custodian Bank	Standard Chartered Bank
NAV Per Unit	USD 1.004005
AUM	USD 0.95 MN
Minimum Initial Investment	USD 100.00
Number of Offered Units	Max. 500,000,000.00 Offered Units
Valuation Period	Daily
Subscription Fee	Max. 1.00 %
Redemption Fee	Max. 1.00 %
Switching Fee	Max. 1.00 %
Management Fee	Max. 1.00 % per annum
Custodian Fee	Max. 0.25 % per annum
ISIN Code	IDN000034808
Fund's Account Number *	SCB A/C. 30601120164
* For more information, please refers to Fund's prospec	tus

### Fund's Benefit

- Professional management
- Investment Diversification
- Liquidity

- Main Risk Factor
- Risk of Diminishing of Participation Unit
- Ease of Investment
- Risk of Credit
- Risk of Changes in Economic and
- Risk of Liquidity
- Risk of Regulatory and Taxation

## Top 10 Securities in Portfolio (%)

\*EQ: Equity, FI: Fixed Income, MM: Money Market

INDON 26	FI	20.81%
INDON 26	FI	20.76%
INDON 45	FI	18.39%
INDON27	FI	19.85%
INDON37	FI	16.48%

## **Investment Objective**

Provide an optimal level of return in US Dollar denominations through investments in debt securities

### Fund Manager's Comment

USD-denominated government bonds price tend to fall in October 2023, reflected by the risen yield of INDON 2033, from 5.51% to 5.77%. The Rupiah was weakening from previous level of 15,460 to 15,885 USD. While the US 10 Year Treasury generic yield rises from 4.57% to 4.93% in October 2023. We are at 0,64X benchmark duration on our USD bond portfolio.

## **Risk Classification**



### **Risk Classification Description**

Low volatility with limited investment growth potential

### **Investment Policy**

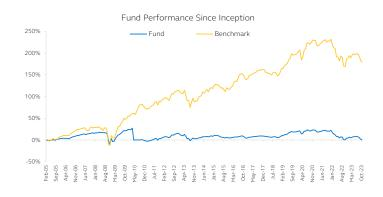
## Bonds Money Market

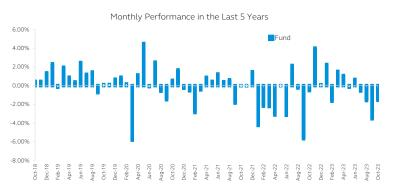
## 80%-100% 0%-20%

#### Bonds 96.31% Money Market\* 3.69% \*Include Cash and equivalent

**Fund Allocation** 

Principal®

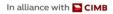




### Performance Since Inception

Highest	Dec-2008	Performance	YTD	1 Month	3 Months	6 Months	1 Year	3 Years	5 Years	Since Inception
Monthly	17.65%									
Lowest Monthly	y Apr-2010	Fund	-3.65%	-1.56%	-6.57%	-6.63%	0.32%	-17.13%	-4.79%	0.40%
Performance	-21.32%	Benchmark *	-3.04%	-1.75%	-6.53%	-6.60%	3.76%	-13.81%	12.77%	178.83%

\*Fund performance Benchmark 100% Indonesian Government USD Bonds Index









#### About Principal Asset Management

PT Principal Asset Management (formerly known as PT CIMB-Principal Asset Management), is a joint venture between Principal Financial Group®, a member of the FORTUNE 500® and a Nasdaq-listed global financial services and CIMB Group Holdings Berhad, one of Southeast Asia's leading universal banking groups. Principal offers a wide variety of solutions to help people and companies in building, protecting and advancing their financial well-being with the company's discretionary mandates and asset management expertise. With innovative ideas and real-life solutions, the company help achieving financial progress towards a more secure financial future possible for clients of all income and portofolio sizes. PT Principal Asset Management has obtained a business license from Financial Services Authority (OJK) as an Investment Manager based on the Decree of the Chairman of BAPEPAM Number: KEP-05 / PM / MI / 1997 dated May 7, 1997.

### About The Custodian Bank

Standard Chartered Bank, Jakarta Branch has a license from the OJK to operate as a custodian in the capital market based on BAPEPAM Chairman Decision No. Kep 35/PM.WK/1991 dated 26 June 1991, and Standard Chartered Bank is registered and supervised by the OJK. Standard Chartered Securities Services started operations in Indonesia in 1991 as the first foreign Custodian Bank to be awarded with the license from BAPEPAM (now OJK) and started fund services since 2004 which has grown very rapidly until now as one of the major fund services providers and is quite calculated in the local market.

### Disclaimer

INVESTING THROUGH MUTUAL FUNDS CARRIES RISKS. BEFORE DECIDING TO INVEST, POTENTIAL INVESTORS ARE REQUIRED TO READ AND UNDERSTAND THE PROSPECTUS. PAST PERFORMANCE DOES NOT GUARANTEE/ REFLECT ANY INDICATION OF FUTURE PERFORMANCE. THE FINANCIAL SERVICES AUTHORITY DOES NOT PROVIDE A STATEMENT APPROVING OR DISAPPROVING OF THIS EFFECT, NOR DOES IT STATE THE CORRECTNESS OR ADEQUACY OF THE CONTENTS OF THE PROSPECTUS OF THIS MUTUAL FUND. ANY STATEMENT TO THE CONTRARY THEREOF IS AN UNLAWFUL ACT.

Mutual funds are Capital Market products and not products issued by Selling Agents/Banks. Mutual Fund Selling Agents are not responsible for the demands and risks of mutual fund portfolio management carried out by the Investment Manager. This product information summary does not replace the Mutual Fund Prospectus and is prepared by PT Principal Asset Management only for informational needs and does not constitute a form of offer to buy or a request to sell. All information contained in this document is presented correctly. If necessary, investors are advised to seek a professional opinion before making an investment decision. Past performance is not necessarily a clue to future performance, nor is it an estimate made to give an indication of its future performance or tendencies. PT Principal Asset Management as an Investment Manager registered and supervised by OJK.

## Mutual Fund Ownership

Based on the prevailing OJK regulations, confirmation letters for the implementation of transaction, purchases, transfer and redemption of mutual fund participation units are legal proprietary letters issued and set by custodian bank. Unit holders can see mutual fund ownership through the address https://Akses.ksei.co.id.

Futher information related to the Fund Prospectus can be accessed through our site: www.principal.co.id





Find us on:

In alliance with 🔁 CIMB